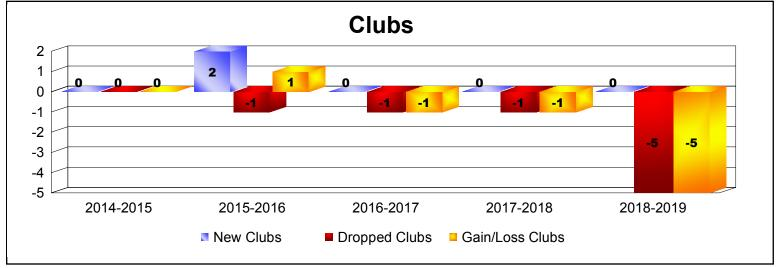
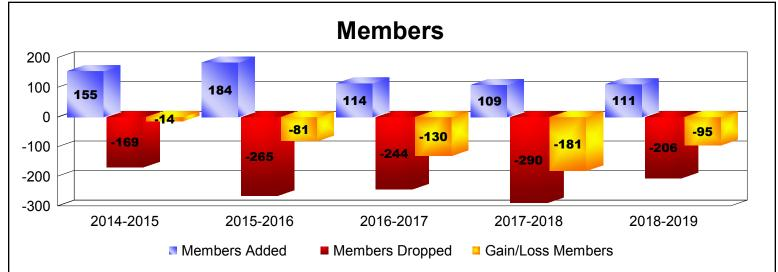
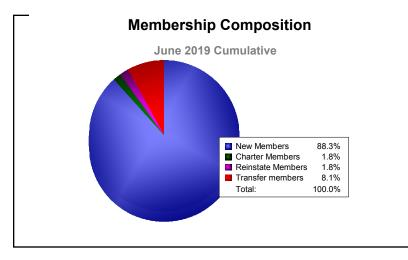
District 107 C

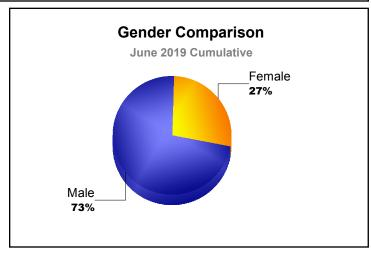
As of June 2019 Cumulative

Year	New Clubs	Dropped Clubs	Gain/ Loss Clubs	New Members	Charter Members	Reinstate Members	Transfer Members	Total Member Added	Total Members Dropped	Gain/ Loss Members
2014-2015	0	0	0	145	0	2	8	155	-169	-14
2015-2016	2	-1	1	108	47	1	28	184	-265	-81
2016-2017	0	-1	-1	103	4	1	6	114	-244	-130
2017-2018	0	-1	-1	101	2	1	5	109	-290	-181
2018-2019	0	-5	-5	98	2	2	9	111	-206	-95
Average	0	-2	-1	111	11	1	11	135	-235	-100









MBR0065 Page 1 of 1 10/3/2019 3:08:05PM